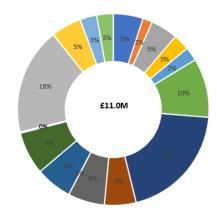
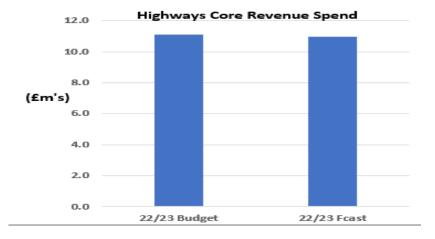
Highways Revenue Works



Highways Core Revenue budget by spend category

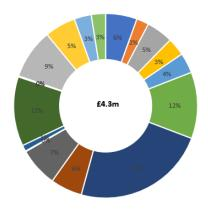
■ Highway Permit Scheme (NRSWA) Customer & Stakeholder Engagement # Asset Management Flood risk management Bridges and structures Highway Drainage Cyclic Maintenance inc Pumping stations Carriageway Pothole Defect Repairs Other Defect Repairs ■ Emergency Response Road Markings Renewals ■ Hedge, Tree and Verge Maintenance ■ Highway Verge Maintenance Road Signs Cleansing and Repairs Street lighting ■ Traffic signals ■ Traffic and Road Safety (including education to schools)





Highways revenue actual spend to date





Please note;

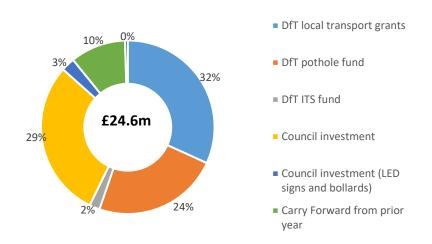
The figures above account only for spend via the Highways Contract, not inclusive of Client team costs.

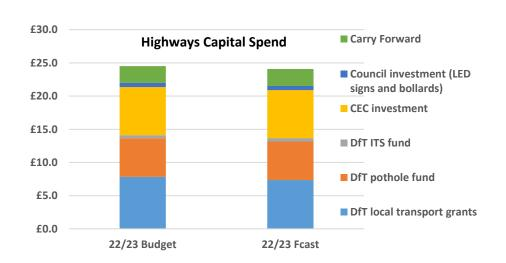
That the overspend observed in the above figures was offset against an increase in income and hence provided an overall balanced budget position at the end of the year.

Highways Capital Works

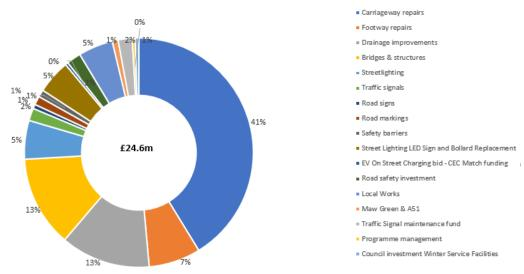


Highways capital funding by funding source





Highways capital works - budget



Highways capital works - actual spend to date

